MV EASY

Leichter
Dichtungswechsel!

Easy
sealing
change!





















EN . RENNKOMPRESSOR NXT

Professional floor pump with extra long high pressure hose, 120 cm. Cast-iron foot and solid steel tube. Fold up feet for space-saving transport. Precision gauge.



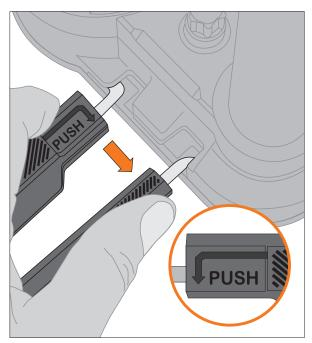




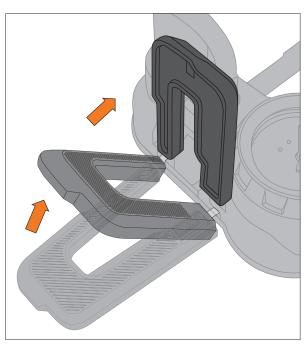




Correct folding of the base

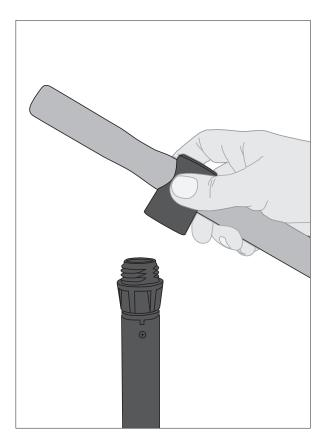


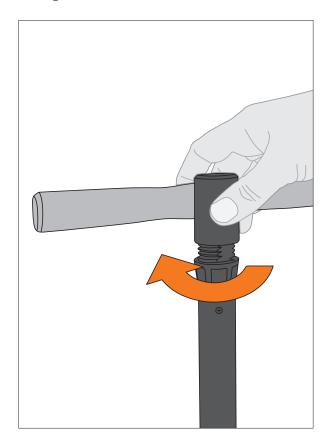
Compress the folding foot at the level of the push symbol until it is no longer under the lug of the iron casting base.



Then push the foot upwards until it is in the vertical position.

Handle mounting







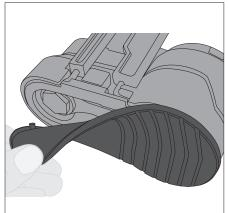


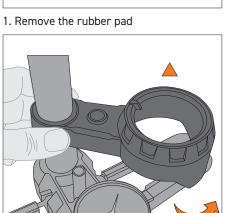




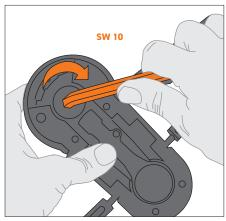


Replacement pressure gauge






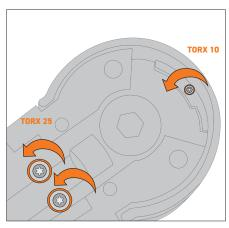
4. Lift up the pressure gauge cap and turn it away from you



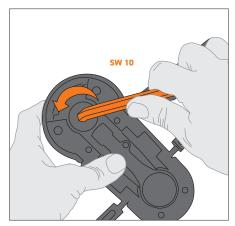
7. Screw on the pressure gauge with a maximum torque of 2 Nm



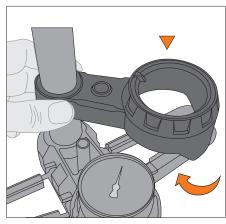
10. Tighten the hose screw connection again



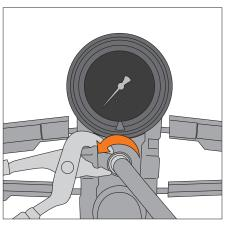
2. Loosen the Torx screws



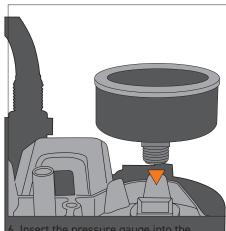
5. Unscrew the pressure gauge at the bottom with an Allen key (10)



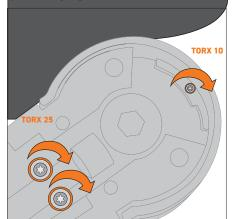
8. Put the pressure gauge cap back in place



3. Loosen the hose screw connection



6. Insert the pressure gauge into the pressure gauge holder



9. Tighten the Torx screws again

