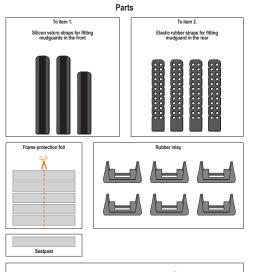
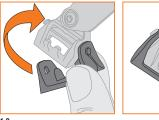
## MANUAL VELOFLEXX → 11665 + 11666 + 11667







1. Fender-assembling front 1.1 Preperation: mouting rubber inlay





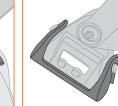


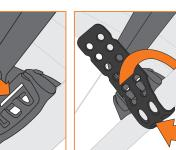
2. Fender-assembling rear



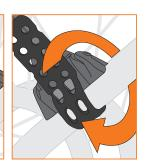
2.1 Preperation: mounting rubber inlay











3. Cut stays





\* Only suitable for VELO 65 series

Frameclip



40 to Cutting line:

ATTENTION! Keep the minimum distance of 15 mm between fender and tyre.





