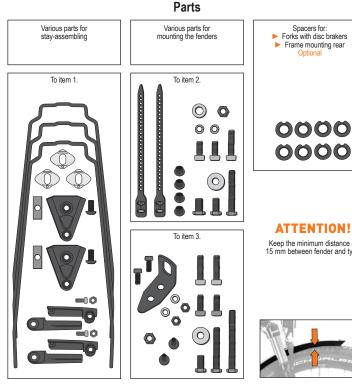
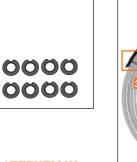
# MOUNTING INSTRUCTION BLUEMELS 75 U LONG SET - 11527



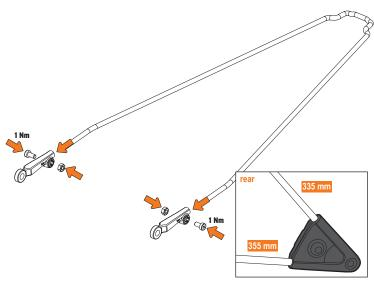




Keep the minimum distance of 15 mm between fender and tyre.

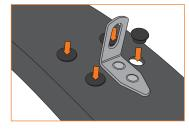


1. Stay-assembling front + rear

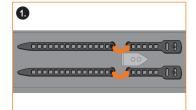


1. 2.

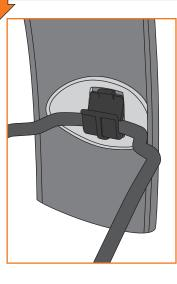
> 2. Frame mounting front 2.1 Mounting the front plugs



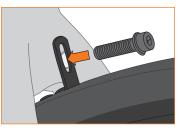
2.2 Optional . fitting straps front



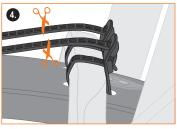




2.1.1 Bracket-fitting front











## MOUNTING INSTRUCTION BLUEMELS 75 U LONG SET - 11527

3 Nm

2.1 🔶 2.2

2.3

1.





2.

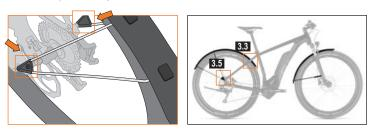
3 Nm

1 Nm 3

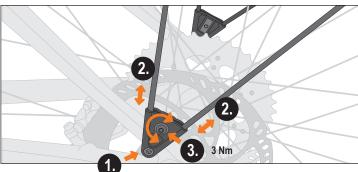
Optional: Clamp

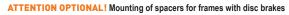
#### 3.4 Remount the rear wheel

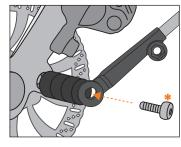
3.5 Rear stay assembling



3.5.1 Stay attachment rear incl. lengths adjustments of the stays



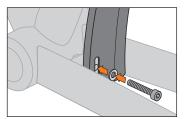




Screw is not includet in the scope of delivery

### Additional assembly with: BLUEMELS 75 U LONG

3.6 Mounting at the bottom bracket





### **ACCESSORIES:**



11259 Suspension fork mounts for Rock Shox and Suntour

11259 Suspension fork mou



11260 Suspension fork mounts for Rock Shox and Suntour, angeld





- 3.3 Mounting with an angle of 90°
- 3.3.1 Screw the bracket



