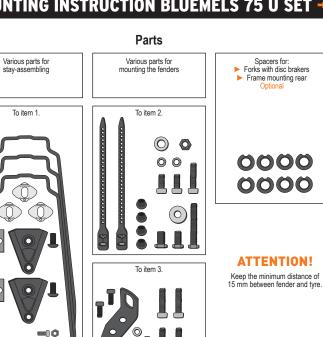
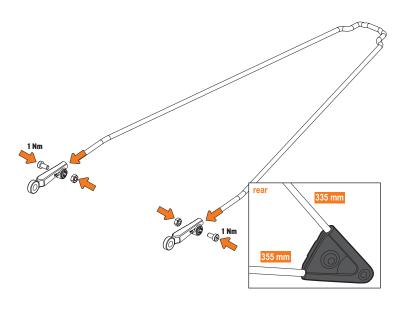
MOUNTING INSTRUCTION BLUEMELS 75 U SET - 11527





1. Stay-assembling front + rear

0




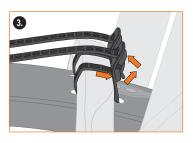
1. 2.

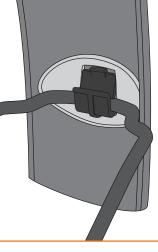
2. Frame mounting front 2.1 Mounting the front plugs



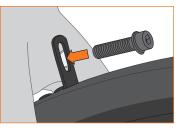
2.2 Optional . fitting straps front

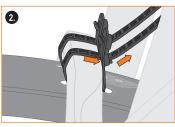






2.1.1 Bracket-fitting front







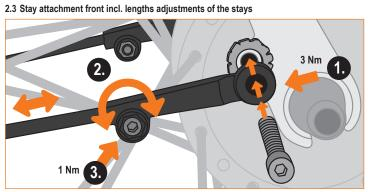


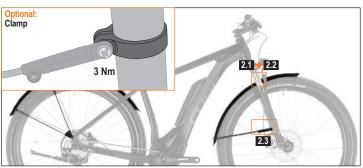




MOUNTING INSTRUCTION BLUEMELS 75 U SET - 11527



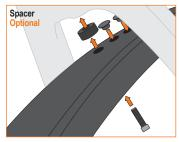




3. Frame mounting rear

3.1 Remove the rear wheel

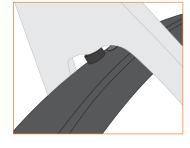
3.2 Mounting the rear mudguard onto the frame direct by screwing it on at an angle of 0°



3.3 Mounting with an angle of 90°

3.3.1 Screw the bracket



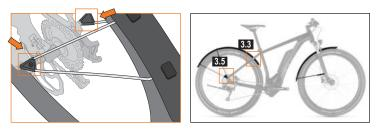


3.3.2 Screw the fender on the frame

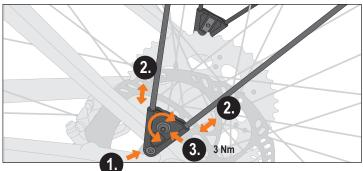


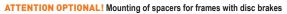
3.4 Remount the rear wheel

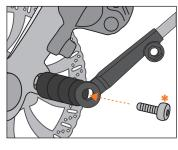
3.5 Rear stay assembling



3.5.1 Stay attachment rear incl. lengths adjustments of the stays







Screw is not includet in the scope of delivery

ACCESSORIES:



11259 Suspension fork mounts for Rock Shox and Suntour



11260 Suspension fork mounts for Rock Shox and Suntour, angeld

